

SPACE HAUC: A Undergraduate CubeSat Mission to Demonstrate High Bandwidth Communication using an X-band Phased Array

Sanjeev Mehta-Systems Engineer and Sean Freeman-Program Manager

Sanjeev Mehta@student.uml.edu, Sean Freeman@student.uml.edu

Lowell Center for Space Science and Technology (LoCSST), University of Massachusetts Lowell



SPACE HAUC

Science Program Around Communication Engineering with High Achieving Undergraduate Cadres

- CubeSat mission at UMass Lowell funded by NASA Undergraduate Student Instrumentation Program (USIP) and Massachusetts Space Grant Consortium (MASGC)
- Goals:
 - Provide an opportunity for undergraduate students to design, build and fly a space mission
 - Technology demonstration of student developed high bandwidth (50-100 Mbps) communication system in X-Band with beam steering capability using a phased array antenna



Spacecraft:

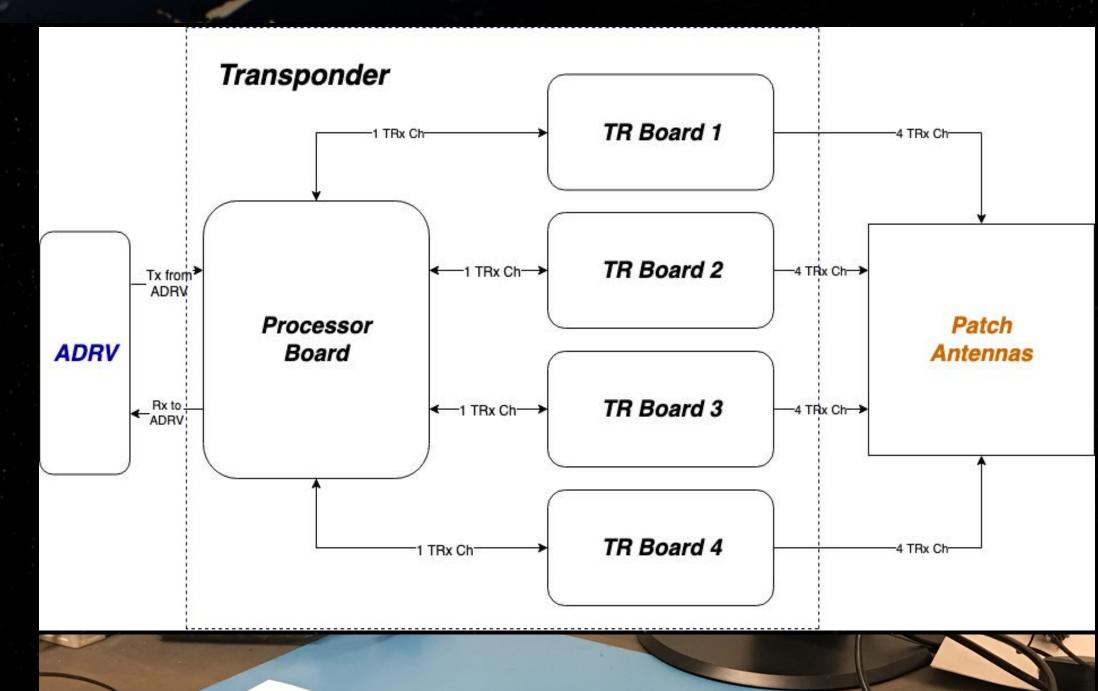
- 3U CubeSat– 34 x 10 x 10 cm³; 4 kg
- Will be deployed by NanoRacks from the International Space Station (ISS)
- ISS Orbit–400 km altitude; 51.6° inclination
- Mission Lifetime: 1-2 years
- Student designed and built using Commercial of-the-Self (COTS) parts






X-Band Communication System

- Student-designed system to achieve 50-100 Mbps from space to Earth
 - 10x compared to current standard of 5 Mbps
- Modulation: QPSK
- Beam steering capability from 4x4 phased array antenna
- Consist of
- COTS Software Defined Radio: ADRV9364
- Students designed Transponder with COTS parts
 - Processor Board: Up and down conversion
 - TR Board: Phase shifting and amplification
- Student-designed wideband patch antenna array
- Operations:
- A X-Band signal is sent up to the spacecraft from Earth Station at UMass Lowell
- Spacecraft antenna does a spiral search using the algorithm developed by students until reference signal strength is detected
- Spacecraft detects the location of Earth Station from uplink signal by measuring the phase difference using 2 pairs of patch antenna
- Spacecraft transmits downlink signal to MIT Haystack-Westford Radio Telescope based on the detected UMass Lowell uplink signal




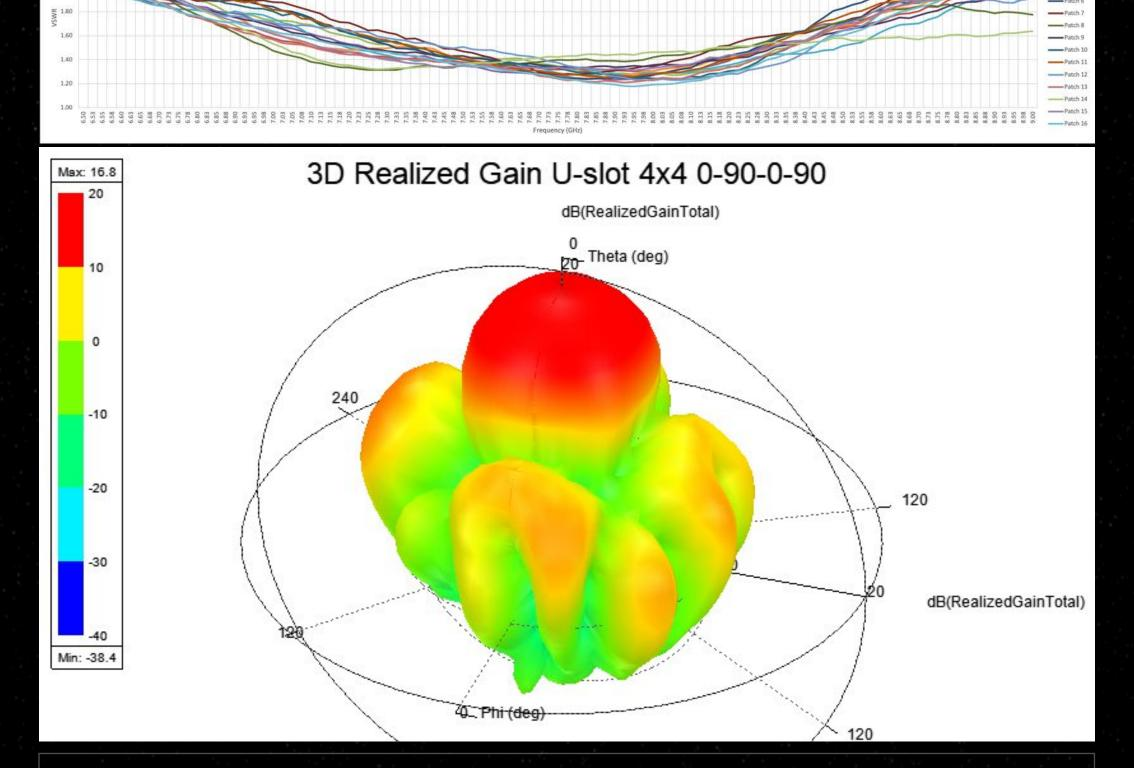


- System Specifications:
 - Transmitter RF Power: 1.6 W
 - Receiver sensitivity: -115 dBm
 - Beam width: 25°
 - Beam steering: ±45° with ≤5° error
 - Input supply: CubeSat standard 5V and 3.3V
- Electrical Power: Tx: 9 W and Rx: 9 W

Wideband Patch Antenna Array

- Student-designed antenna array to resonate (≤VSWR 2:1) from 7 GHz to 8.5 GHz
 - 20% resonance band at fc=7.75 GHz
 - U-slot patch-antenna design for wideband
 - 4 x 4 Elements
 - Polarization: Right Hand Circular
 - Antenna Gain: 16.8 dB
 - Beam width: 25° (FWHM)
 - Steering capability: ±45°





Earth Station

Uplink	Downlink
UMass Lowell Earth Station	 MIT Haystack Earth Station
• Helical on 1.8 m Parabolic Reflector	• Helical on 18 m Parabolic Reflecto
• Gain: 30 dBi	• Gain: 59 dBi
• Frequency: 7.2 GHz	• Frequency: 8.35 GHz
Bandwidth: 2 MHz	• Bandwidth: 56 MHz